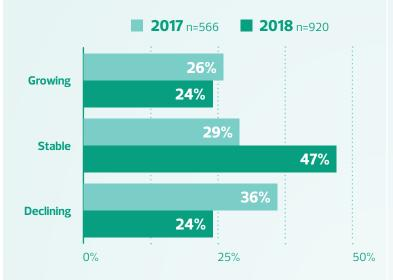
Business Improvement Areas Economic Indicators 2018

This Economic Indicators project was initiated by City Council to understand the overall economic well being of Edmonton's Business Improvement Areas (BIAs). In partnership with each BIA, the City has developed a set of indicators which can be measured annually to track and report economic trends.

Edmonton

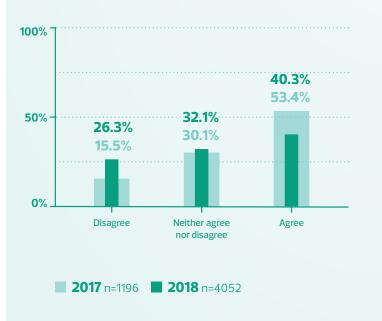
INDIVIDUAL BUSINESSES ARE THRIVING

BUSINESSES REPORT THEY ARE STABLE, GROWING OR IN DECLINE



Decrease in respondents who reported growing success*

PATRONS REPORT THE BIA IS AESTHETICALLY PLEASING



Decrease in respondents who agree*

NUMBER OF BUSINESSES WITHIN A BIA IS STABLE OR GROWING

NUMBER OF LICENCED BUSINESSES YEAR OVER YEAR

~ ~ ~ ~ ~ ~ ~ ~ ~ ~ ~ ~ ~ ~

Total Licensed Businesses: 3713 Change from 2016: +453



2016

Image: Image and the second second

Increase in New Licenses* Increase in Total Licenses*

= 100 New Business Licences

BUSINESSES REPORT THEY ARE SATISFIED WITH THE MIX OF EXISTING BUSINESSES IN THE AREA



Decrease in respondents who indicated satisfaction*

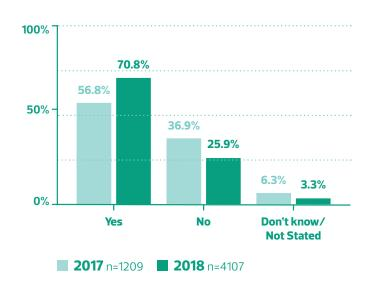


BIA PROPERTY IS DESIRABLE

AVERAGE COMMERCIAL ASSESSMENT VALUE, **BY ASSET TYPE**

Increase in respondents who stated Yes* **Total Average** 2016 \$4,371,718 Total Average 2017 ^{\$}4.617.819 Total Average 2018 **PROPERTY IS BEING IMPROVED** ^s4,726,018 Office \$30,386,707 Office 2017 ^{\$}28,629,679 2018 Office ^s28,489,321 Multi-Use 2016 ^{\$}4,049,277 2017 Multi-Use ^s3,976,668 Multi-Use 2018 \$4,327,526 Industrial ^s6.130.177 Industrial 2017 ^{\$}5,769,171 Industrial 2018 \$5,454,303 **Shopping Centre** 2016 ^s32,725,250 **Shopping Centre** \$29,428,411 **Shopping Centre** 2018 \$30,889,089 = 40 building permits Retail ^s1,070,138 Retail Retail Both the number of building permits and the total 2018 ^s1,138,948

PATRONS REPORT THE AREA IS A DESTINATION LOCATION

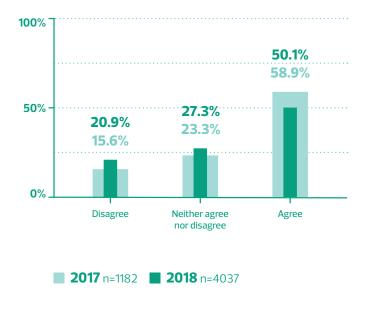


NUMBER AND VALUE OF BUILDING PERMITS

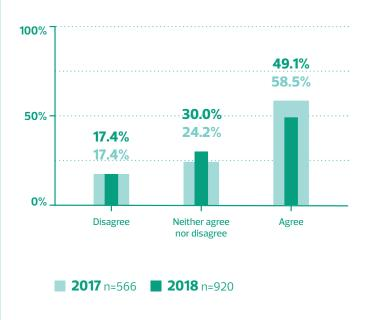
96 851 , with a total construction value of \$1.27B	
756 , with a total construction value of \$370.1M	
911 , with a total construction value of \$562.8M	

construction value has increased.

PATRONS REPORT THE AREA IS SAFE



BUSINESSES REPORT THE AREA IS SAFE



Decrease in respondents who agreed*

Decrease in respondents who agreed*

* Data for 2017-2018

Methodology

The results in this report reflect data collected from internal City of Edmonton data sources (such as permit and licence applications) and from a series of surveys. Surveys were conducted with businesses and members of the public, including patrons and residents living near the BIA. These surveys were completed online, in-person, and via telephone during October and November of 2018. The study of vacant retail storefronts was conducted in August 2018.

The reporting period for the Economic Indicators is from January to December each calendar year.

For additional information please contact smallbusiness@edmonton.ca

Acknowledgements

This project would not have been possible without the support and partnership of the BIAs and their member businesses. We wish to extend our sincere thanks to the Executive Directors and Boards for their participation, advice, and direction throughout this project.

