The Crossroads

Business Improvement Area Economic Indicators 2020

The Crossroads BIA is a community of local business owners in Central Edmonton who work together to promote economic development, and are committed to supporting the local community, schools and not– for–profit organizations. The area is rich in history and continues to add to the colourful and eventful history of Edmonton.

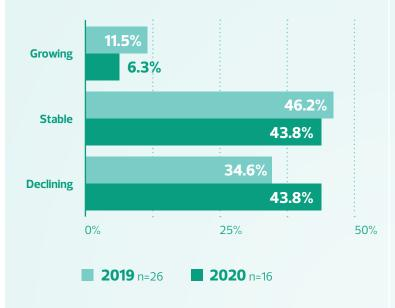
This Economic Indicators project was initiated by City Council to evaluate the overall economic well-being of Edmonton's Business Improvement Areas (BIAs). In partnership with each BIA, the City has developed a set of indicators which can be measured annually to track and report economic trends.



Edmonton

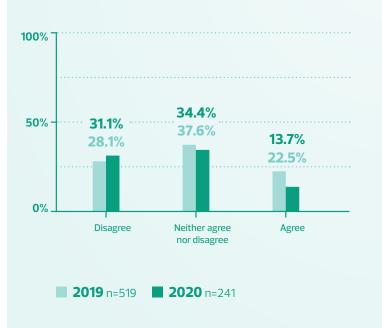
INDIVIDUAL BUSINESSES ARE THRIVING

BUSINESSES REPORT THEY ARE STABLE, GROWING OR IN DECLINE



Decrease in respondents who reported growing success. *

PATRONS REPORT THE BIA IS AESTHETICALLY PLEASING



NUMBER OF BUSINESSES WITHIN A BIA IS STABLE OR GROWING

NUMBER OF LICENCED BUSINESSES, YEAR-OVER-YEAR

2018 New Licences +17 Total Licenced Businesses: 169 Change from 2017: +14



Total Licenced Businesses: 162 Change from 2018: -7



Total Licenced Businesses: 165 Change from 2019: +3

Net New Licenses = Positive* Increase in Total Licenses*

Tr = 2 New Business Licences

BUSINESSES REPORT THEY ARE SATISFIED WITH THE MIX OF EXISTING BUSINESSES IN THE AREA



Decrease in 'Agree' responses*

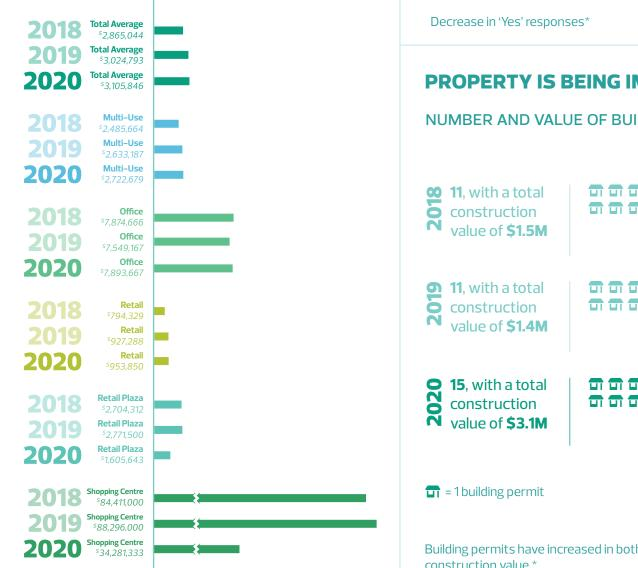
Increase in respondents who reported satisfaction*

COMMERCIAL 7.1% **PROPERTY** 2020 VACANCY RATE

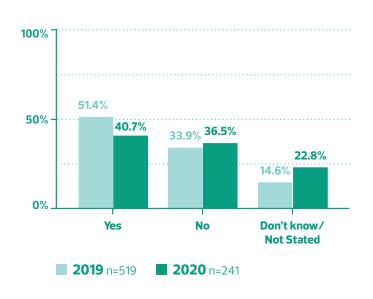


BIA PROPERTY IS DESIRABLE

AVERAGE COMMERCIAL ASSESSMENT VALUE, **BY ASSET TYPE**




PATRONS REPORT THE AREA IS A DESTINATION LOCATION



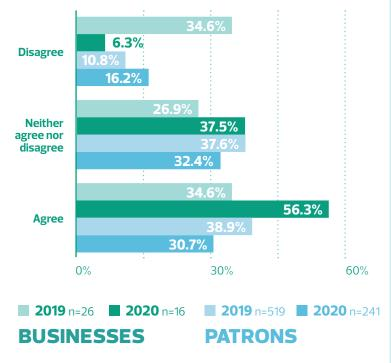
PROPERTY IS BEING IMPROVED

NUMBER AND VALUE OF BUILDING PERMITS



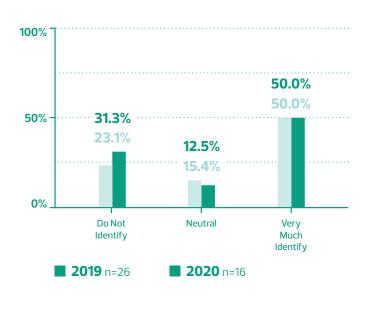
Building permits have increased in both number and total construction value.*

BUSINESSES AND PATRONS REPORT THE AREA IS SAFE



Decrease in patron respondents who agreed* Increase business respondents who agree*

BUSINESSES REPORT THEY IDENTIFY WITH SURROUNDING NEIGHBOURHOODS AND COMMUNITIES



No change in "Very Much Identify" responses.*

* Data for 2019-2020

Methodology

The results in this report reflect data collected from internal City of Edmonton data sources (such as permit and licence applications) and from a series of surveys. Surveys were conducted with businesses and members of the public, including patrons and residents living near the BIA. These surveys were completed online and via telephone during October and November of 2020. The methodology for the vacancy study changed during this iteration of the report. Vacancy data was obtained from CoStar and includes all commercial properties within a BIA. Vacancy rates were determined based upon total commercial space (area measurement) vs. total space occupied. Previous studies were conducted via a visual count and included storefront properties only. Vacancy rates were determined based upon total storefront units vs. total leased units.

The reporting period for the Economic Indicators is from January to December each calendar year.

For additional information, please contact smallbusiness@edmonton.ca.

Acknowledgements

This project would not have been possible without the support and partnership of the BIAs and their member businesses. We wish to extend our sincere thanks to the Executive Directors and Boards for their participation, advice, and direction through this project.

