

## **Downtown**

Business Improvement Area **Economic Indicators 2018** 

The Downtown Business Association works to support, connect and enrich Edmonton's Downtown community. Downtown is home to Edmonton's original mainstreet, Jasper Avenue, and is proud to host some of Canada's top restaurants, unique retail offerings, and a dynamic mix of corporate and startup offices.

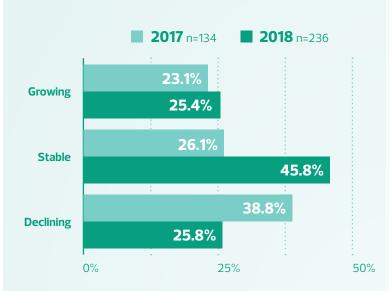
This Economic Indicators project was initiated by City Council to understand the overall economic well being of Edmonton's Business Improvement Areas (BIAs). In partnership with each BIA, the City has developed a set of indicators which can be measured annually to track and report economic trends.





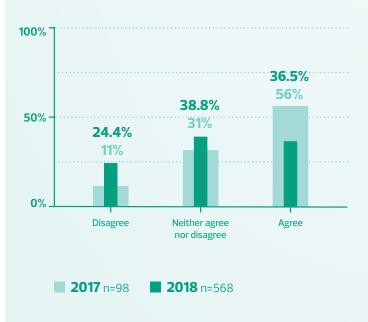
## INDIVIDUAL BUSINESSES ARE THRIVING

BUSINESSES REPORT THEY ARE STABLE, GROWING OR IN DECLINE



Increase in respondents who reported growing success\*

## PATRONS REPORT THE BIA IS AESTHETICALLY PLEASING



Decrease in respondents who agree\*

## NUMBER OF BUSINESSES WITHIN A BIA IS STABLE OR GROWING

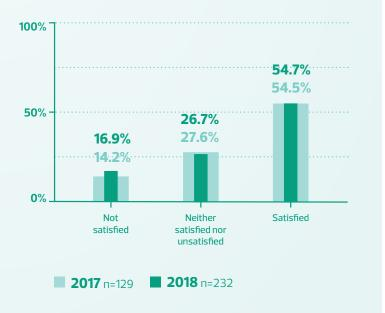
NUMBER OF LICENCED BUSINESSES YEAR OVER YEAR



Increase in New Licenses\*
Increase in Total Licenses\*

= 100 New Business Licences

# BUSINESSES REPORT THEY ARE SATISFIED WITH THE MIX OF EXISTING BUSINESSES IN THE AREA

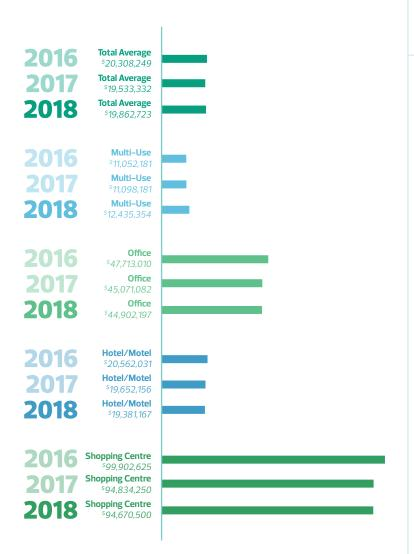


Increase in respondents who indicated satisfaction\*

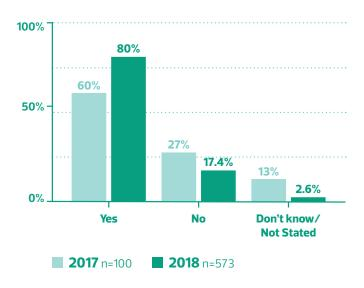


#### **BIA PROPERTY IS DESIRABLE**

AVERAGE COMMERCIAL ASSESSMENT VALUE, BY ASSET TYPE



## PATRONS REPORT THE AREA IS A DESTINATION LOCATION



Increase in respondents who stated Yes\*

#### **PROPERTY IS BEING IMPROVED**

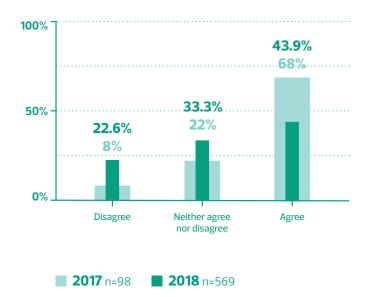
NUMBER AND VALUE OF BUILDING PERMITS

458, with a total construction value of \$1.137B	<b>6 6 6 6</b>
376, with a total construction value of \$165.2M	
496, with a total construction value of \$416M	

= 100 building permits

The number of building permits and total construction value has increased.\*

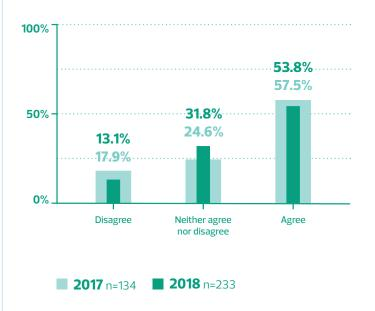
## PATRONS REPORT THE AREA IS SAFE



Decrease in respondents who agreed\*

#### \* Data for 2017-2018

## BUSINESSES REPORT THE AREA IS SAFE



Decrease in respondents who agreed\*

### Methodology

The results in this report reflect data collected from internal City of Edmonton data sources (such as permit and licence applications) and from a series of surveys. Surveys were conducted with businesses and members of the public, including patrons and residents living near the BIA. These surveys were completed online, in-person, and via telephone during October and November of 2018. The study of vacant retail storefronts was conducted in August 2018.

The reporting period for the Economic Indicators is from January to December each calendar year.

For additional information please contact smallbusiness@edmonton.ca

#### **Acknowledgements**

This project would not have been possible without the support and partnership of the BIAs and their member businesses. We wish to extend our sincere thanks to the Executive Directors and Boards for their participation, advice, and direction throughout this project.

